

### Pulp and Paper



Tricentric white liquor lime mud pump isolation



### **Municipal Service**



3 CL300 Butt Weld End WCB Cast



8 CL150 Lug CF8M Fire Isolation Extension Heat Shield & KMASS Actuator



4 CL150 Butt Weld End CF8M Fabricated




18 CL50 Butt Weld End WCB Fabricated Steam Service



#### <u>Aerospace</u>



8 CL300 Cryogenic Test Blue Origin Launch Pad Application



96 Stainless US Air Force Wind Tunnel Application



12 CL150 DF Gate CF3M Cryogenic NASA LOX Shutoff



6 CL150 Wafer CF8M x Inc625 High Temperature Lockheed Martin Engine Test Stand



8 & 18 CL150 DF Gate CF3M Cryogenic NASA LOX Shutoff



4 CL300 6 CL150 Wafer CF8M x Monel Gaseous Oxygen Service



#### <u>Aerospace</u>



8 CL150 DF Gate CF3M Cryogenic NASA LOX Application



8 CL300 Lug CF8M Cryo Test Flange Setup



3 CL150 DF Gate CF3M Cryogenic NASA LOX Shutoff



#### Sea Brine Cooling Water



30 CL150 DF Short NiAIBz x Monel Trim Seawater Service




16 CL150 Wafer NiAlBz x Monel Replaceable Seat Recycle Cooling Water Service



16 CL150 DF Short NiAlBr Seawater Service




30 CL150 Lug NiAIBz Seawater Service



12 cl150 DF Gate NiAlBz Recycle Cooling Water Service



24 Wafer and 30 Lug CL150 WCB w/ Impregion Coating x NiAIBz Trim Recycle Water



12 CL50 DF Gate NiAlBr Recycle Cooling Water Service



#### **High Temperature**



3 CL300 Lug CF8MH High Temperature Performance Test



8 CL150 Lug CF8M Fire Isolation Valves Extension Heat Shield & KMASS Actuator



30 CL150 Lug CF8H High Temp Heat Ext Sulfuric Acid Service



8 CL300 DF Short CF8MH High Temp Heat Ext Heat Sheild Actuated



16 CL600 Wafer High Temperature Heat Extension



18 CL150 Lug CF8MH High Temp Heat Extension Steel Mill Application



### High Temperature




3 CL150 Wafer High Temp Heat Extension



### **Reduced Port**



6x4 CL150 Wafer WCB Steam Jacket Body



26x24 CL150 API Wafer WCB Steam Jacket & Traced Shaft in for Maintenance



16x14 CL150 Wafer WCB Steam Jacket Body & Traced Shaft Fail Open



10x8 CL150 Wafer WCB Steam Jacket Body & Shaft Tracing



24x8 CL150 Wafer WCB Flow Control Application



Without a Reduced Port Valve



### **Flow Control**



4 CL150 Lug WCB Flow Control Cartridge Application



12 CL600 Lug CF8M x Stellite 21 High Vibration Flow Control Application



20 CL600 Wafer WCB Special Minimum Flow Contol Disc Orifice



24x8 CL150 Wafer WCB Flow Control Application



### **Reduced Pressure Class**



4 CL600x300 Wafer CF8M Natural Gas Shut Off Application



6 CL1500 x 300 RTJ Wafer WCB Contol Application at Maintenance



16 CL900x600 DF Short CF8M Fertilizer Production Application



### **Non ASME Materials**



16 CL150 DF Short B148 C95500 NiAIBr Seawater Application



8 CL150 Wafer Nickel 200 CZ100 with Intergral Steam Jacket Caustic Soda Application



18 CL150 Lug Titanium Grade 2 Sulfuric Acid Service Mine Application



3 CL150 Lug Titanium Gr2 x Gr 5 Pulp Mill Application



6 CL300 Lug Inc 625 CW6MC



4 CL150 Lug Hast C CW2M SO2 Prescrub Water Carbon Capture Clean Coal



### Man Process Safe



3 CL300 Butt Weld End Double Block Offset Steam Service



### **Non Standard Ends Facings**



3 CL300 Cast Butt Weld End



3 CL300 Cast Butt Weld End



10 CL1500 WCB Clamp End Valve Refinery Compressor Application



### **Extensions Linkage Gear Housings**



Actuator Extension

4 CL300 Lug WCB Handwheel Extension

12 CL150 Lug WCB Highseal MOV 1 Actuator Extension

2 CL150 Lug WCB 36 Foot Gear Extension



### **Extensions Linkage Gear Housings**





16 CL300 Lug WCB Gear Extension

30 CL150 DF Short CF8M Submersible Test Actuator Enclosure Pressure



30 CL150 DF Short CF8M Submersible Actuator Enclosure



10 CL150 Lug WCB 3 Way LinkageTee Assembly



### **Specialty Surfacing**



8 CL150 Lug WCB Impregion 222M Coating x CF8M



8 CL150 Lug WCB IPC System 3 Red x CF8M



24 CL150 Lug WCB IPC System 3 Red



24 CL150 Wafer WCB Impregion System 3 Red Coating x NiAlBz Electrohydraulic Act



36 CL150 DF Special WCB Nickel Plated



24 Wafer and 30 Lug CL150 WCB with Impregion Coating x NiAlBzTrim Recycle Water



#### **Supplemental Testing**



3 CL300 Lug CF8M High Temp Performance Pretest-1



10 CL300 Lug CF8M High Temp Performance Pretest-2



12 CL150 DF CF8M Cryogenic NASA Testing



18 CL150 DF CF8M Cryogenic NASA Test



30 CL300 DF Gate WCB Electro Hydraulic Test Actuator Pressure and Cycle



8 CL300 Lug CF8M Cryogenic Blue Origin Test